

RAILKING NW-2 CALF DIESEL ENGINE OPERATING INSTRUCTIONS




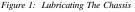
Thank you for purchasing the RailKing production of General Motor's NW-2 calf diesel engine. The engine's durable ABS body and die-cast trucks are traditionally sized for operation on any O-27 Gauge track. The engine makes a perfect compliment for a powered RailKing NW-2 Calf diesel engine and features an operating headlight and operating leading coupler and is completely compatible with most 3-rail locomotives, rolling stock and accessories.

If the locomotive is being operated with a ProtoCouplerTM equipped powered engine, a ProtoCouplerTM kit can be ordered so that the unit can be upgraded for use with the ProtoSound® module located in the powered unit. Contact your authorized MTH dealer or MTH directly for details on this option.

OIL & LUBRICATION INSTRUCTIONS

In order for the engine to perform correctly and quietly, it is important that the chassis be lubricated before operation. Lubrication should include all truck block bushings and pickup rollers to prevent them from squeaking. Use light household oil and follow the lubrication points marked "L" in Fig. 1 below.





Periodically, check the locomotive wheels and pickups for dirt buildup as this can significantly affect the engine's ability to perform properly. Dirty track and dirty wheels can cause both poor electrical contact as well as poor traction, especially on elevated track sections.

HEADLIGHT REPLACEMENT

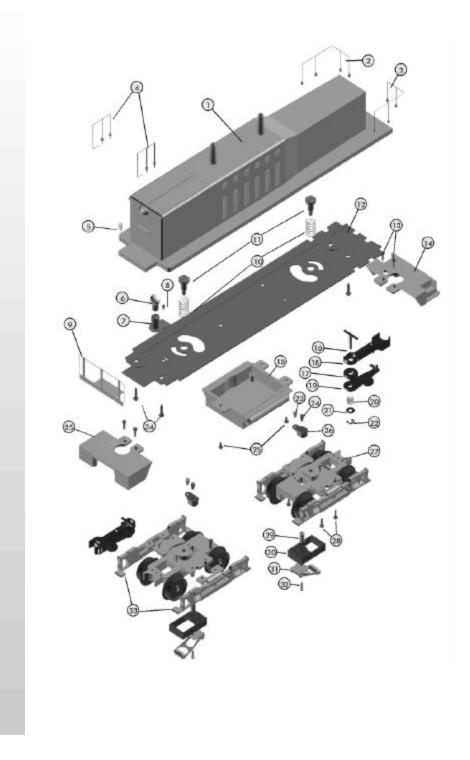
The NW-2 Calf locomotive contains one bayonet 18v headlight bulb that is controlled by the track voltage. The headlight bulb simply plugs into its lamp socket and can be easily removed should the bulbs expire. To remove the bulbs, remove the cab by unscrewing the body mount screws as shown in Figure 1. Once the cab has been removed from the chassis, gently twist and push the bulb to unlock it from its lamp housing. Once unlocked, the bulb will pull out of the socket. Replacement bulbs are available directly from MTH Electric Trains.

Railking NW-2 " Calf " Unit

Parts

Nai	me and Number	Part #	
1.) 1.)	Shell (U.P. #D.S. 1050B) Shell (C&NW #1105)	FC-2200031 FC-2200032	
2.)	Handrail (black)(right)	FC-2210006	
3.)	Handrail (black)(left)	FC-2220006	
4.)	Handrail (black)	FC-2250002	
	(left & right sides)		
5.)	headlight lens	FA-2230012	
6.)	Bulb	CG-000002	
- >	(18V, small globe, bayonet base)		
7.) 8.)	Socket Screw (M2.5X3.0mm)	CH-0000005 IA-0000022	
0.)	(roundhead)	IA-0000022	
9.)	Handrail (black)	FC-2250003	
10.)		IE-0000025	
. ,	(w/ 0.6mm thick wire)		
11.)	Bolt (8/32X15.0mm)	IA-0000088	
	(w/ 7.0mm oversized shank, flat slotted he		
12.)		DH-2200011	
13.)		IA-000003	
14)	(roundhead)	DG-2240002	
14.)	Pilot (U.P. gray) Pilot (C&NW green)	DG-2240002 DG-2240003	
14.)		FC-2200029	
15.)		FC-2200030	
16.)		IG-0000001	
17.)		ID-0000047	
18.)	Coupler (44.0mm long)	DD-000003	
19.)		DD-0000007	
20.)		IE-0000019	
01.)	(w/ 0.4mm thick wire)	10.0000044	
21.)		ID-0000041 IF-0000002	
22.) 23.)	E-clip (3.0X8.0X0.6mm) Screw	IA-0000016	
20.)	(M3X6.0mm)(roundhead)		
24.)		IA-000003	
	(4/40X6.0mm)(roundhead)		
25.)		IA-0000010	
	(M3X4.0mm)(roundhead)		
26.) 27.)	Insulator (pick-up)(top)	BD-0000035	
27.)	Truck block (2 axle)(dummy)	DA-2050007	
28.)		IA-0000003	
20.)	(4/40X6.0mm)(roundhead)	IA-0000003	
29.)		IC-0000004	
,	(chrome)(2.5X5.0X7.0mm)		
30.)	Insulator	BD-0000039	
	(pick-up)(bottom)(rect.)		
31.)	Pick-up	BD-0000025	
22.1	(8.0mm roller)(28.0mm long)	14.000001/	
32.)		IA-0000016	
33.)	(M3X6.0mm)(roundhead) Truck side (black)	DB-2060002	
33.)		DB-2060002	
34.)	Screw	IA-0000031	
,	(M3X12.0mm)(washerhead)(self-drilling)		
35.)	Pilot (U.P. gray)	DG-2230004	
35.)	Pilot (C&NW green)	DG-2230005	

* Requires Exchange



O-27 OPERATION

While the RailKing NW-2 Calf diesel is more than capable of operating on O-27 curves and switches, you may find that certain light freight cars are prone to derailing when being pulled or pushed by the RailKing NW-2 Calf through O-27 switches. Should this occur, we suggest adding weight to the cars making them heavier and less likely to derail.

Notes:			

SERVICE & WARRANTY INFORMATION

HOW TO GET SERVICE UNDER THE TERMS OF THE LIMITED ONE YEAR WARRANTY

For warranty repair, do not return your product to the place of purchase unless it was purchased from Mike's Train House in Columbia, MD. Instead, follow the instructions below to obtain warranty service as our dealer network is not prepared to service the product under the terms of this warranty.

1. First, write, call or FAX MTH Electric Trains, 7020 Gateway Drive, Columbia, MD 21046, 410-381-2580 (FAX No. 410-381-6122), stating when it was purchased and what seems to be the problem. You will be given a return authorization number to assure that your merchandise will b properly handled upon its receipt.

2. CAUTION: Make sure the product is packed in its original factory packaging including its foam and plastic wrapping material so as to prevent damage to the merchandise. The shipment must be prepaid and we recommend that it be insured. *A cover letter, including your name,*

address, daytime phone number, Return Authorization number and a full description of the problem, and sales receipt must be included to facilitate the repairs. Please include the description regardless of whether you discussed the problem with one of our service technicians when contacting MTH for your Return Authorization number.

3. Please make sure you have followed the instructions carefully before returning any merchandise for service.

LIMITED ONE YEAR WARRANTY

This item is warranted for one year from the date of purchase against defects in material or workmanship. We will repair or replace (at our option) the defective part without charge for parts or labor, if the item is returned to the address below within one year of the original date of purchase. This warranty does not cover items that have been abused or damaged by careless handling. Transportation costs incurred by the customer are not covered under this warranty.

This warranty gives you specific legal rights and you may have other rights which vary from state to state.

ProtoSounds® is a trademark of MTH Electric Trains. DCRU® is a registered copyright of QS Industries, Inc. Lionel® and Railsound® are registered trademarks of Lionel L.L.C.